



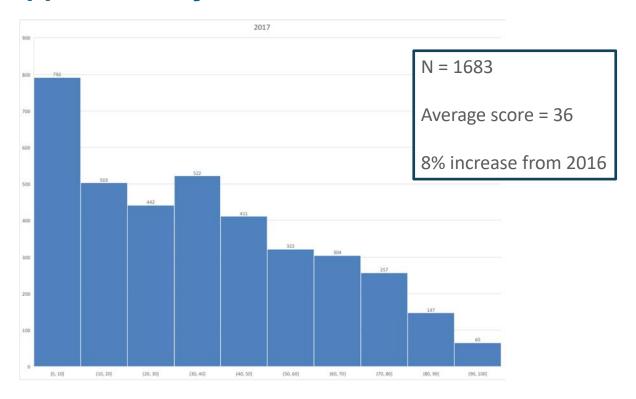
TSC Impact Report Preview



Kevin Dooley Chief Scientist The Sustainability Consortium @Kdooley_ASU



2017 Supplier survey scores





2017 Highest scoring categories

Scored 60 or over, at least five suppliers

Specialty crops

- Apples and pears
- Berries and grapes
- Cucumbers, melons, & squash
- Flowers, ornamentals, & garden plants
- Lettuce and leaf vegetables
- Nuts and seeds
- Root vegetables
- Stone fruit
- Tomatoes, peppers, & eggplants
- Tropical and specialty fruits





Copy & printer paper



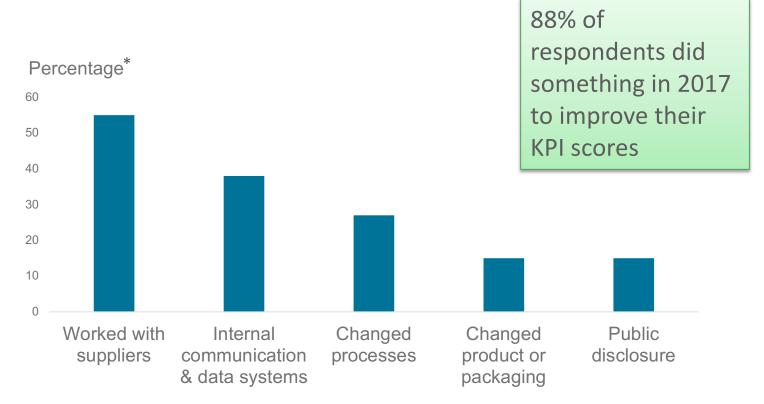
Feminine and nursing hygiene



Household paper products



Taking action to improve



* Percentage shown is of those who took any action

Sample size = 63

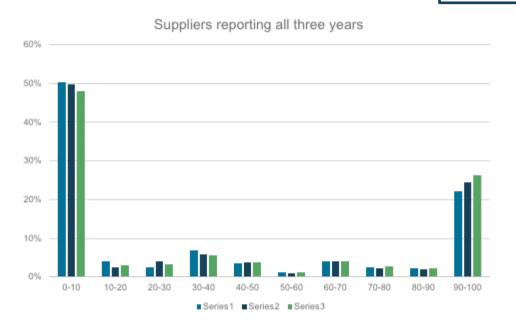


Change in scores (2015-17)

KPI-level scores

Less zeros

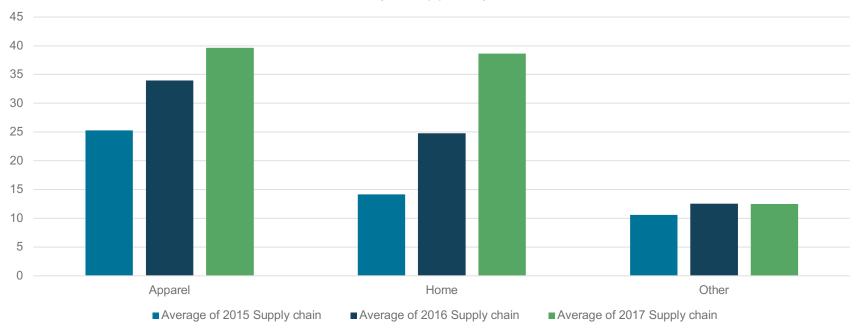
More 90-100% responses





Supply chain GHG - Textiles

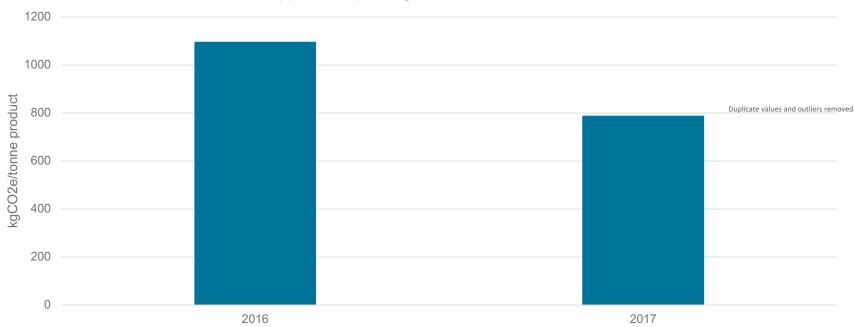
Greenhouse gas emissions - Supply Chain (all suppliers)





Manufacturing GHG intensity - Textiles

Average GHG emissions intensity Suppliers reporting both 2016 and 2017





Value of engagement



Those engaged all three years have 28% higher score

